Detailed review and Prediction of Ductile Fracture Behavior of Materials by victimisation ANN and DOE **Techniques** Nirmal | Chandra

Department of Mechanical Engineering, Manipal University, Manipal, India

Abstract—Nowadays sheet applications square measure terribly wide within the automotive still as part industries, at the same time failures also are happens sometimes throughout the applications that leads in losses within the resources. Earlier researchers were studied the failure analysis through varied Failure Mode and Effective Analysis (FMEA) technique and tried to predict the fracture before failure happens. This work tries to predict the ductile fracture criterion for the sheet to avoid the failure by suggests that of considering varied governable and uncontrollable parameters. With the planning of Experiments and the Artificial Neural Network techniques a ductile fracture initiation criteria shapely and therefore the model are going to be valid through Finite component simulation for the verification of the standard. If comparison results square measure inside the limit condition, the model will be utilized for the prediction of ductile fracture before it happens within the real application.

Keywords— Failure Mode, Effective Analysis, Artificial Neural Network, Ductile Fraction.

1. INTRODUCTION

This Fracture mechanics is that the field of mechanics involved with the study of the propagation of cracks in Materials. It uses strategies of analytical solid mechanics to calculate the propulsion on a crack and people of experimental solid mechanics to characterize the material's resistance to fracture. In fashionable materials science, fracture mechanics is a crucial tool in up the mechanical performance of mechanical components. It applies the physics of stress and strain, in significantly the theories of snap and physical property, to the microscopic crystallographic defects found in real materials so as to predict the large mechanical failure of bodies. Fractograpy is wide used with fracture mechanics to know the causes of Failures and additionally verify the theoretical failure predictions with real world failures. The prediction of crack Growth is at the guts of the harm tolerance discipline.

A. Deformation

Depending on the kind of fabric, size and pure mathematics of the article, and therefore the forces applied, varied kinds of deformation may result. The image to the correct shows the engineering stress vs. strain diagram for a typical ductile material like steel. Completely different deformation modes might occur below different conditions, as will be represented employing a deformation mechanism map.



B. Elastic deformation

This type of deformation is reversible. Once the forces are not any longer applied, the article returns to its original shape. Elastomers and form memory metals like Nitinol exhibit giant elastic deformation ranges, as will rubber. However snap is nonlinear in these materials. Traditional metals, ceramics and most crystals show linear snap and a Smaller elastic vary


$$\sigma = E \varepsilon$$

Where, σ - applied stress, L -Young's modulus ε - Ensuing strain

This relationship solely applies within the elastic vary and indicates that the slope of the strain vs. strain curve will be accustomed realize Young's modulus. Engineers typically use this calculation in tensile tests. The elastic vary ends once the fabric reaches its yield strength. At now plastic deformation begins. Note that not all elastic materials endure linear elastic deformation; some, like concrete, grey forged iron, and lots of polymers, respond nonlinearly. For these materials Hooke's law is irrelevant.

C. Ductile Fracture

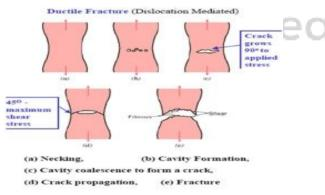
Number One of the foremost necessary and key ideas within the entire field of Materials Science and Engineering is fracture. In its simplest kind, fracture will be represented as one body being separated into items by Associate in nursing obligatory stress. For engineering materials there square measure solely 2 attainable modes of fracture, ductile and brittle.



In general, the most distinction between brittle and ductile fracture will be attributed to the quantity of plastic deformation that the fabric undergoes before fracture happens. Ductile materials demonstrate giant amounts of plastic deformation whereas brittle materials show very little or no plastic deformation before fracture. Crack initiation and propagation are essential to fracture. The style through that the crack propagates through the fabric offers nice insight into the mode of fracture. In ductile materials (ductile fracture), the crack moves slowly and is amid an oversized quantity of plastic deformation. The crack can typically not extend unless Associate in nursing exaggerated stress is applied. On the opposite hand, in dealing with brittle fracture, cracks unfold terribly speedily with very little or no plastic deformation. The cracks that propagate in a very brittle material can still grow and increase in magnitude once they're initiated. Another necessary mannerism of crack propagation is that the means during which the advancing crack travels through the fabric.

D. Crack Growth

Ductile fracture happens principally owing to the enlargement of voids owing to the external loading conditions that square measure named as a crack growth. The Fig.- shows the steps incurred within the ductile fracture specimen at the tensile loading condition. Crack can have the enlargement with 900 to the strain shaped within the material and therefore the most shear stress is going to be at450 inclined positions.



E. Sheet Blanking

Two common types of sheet metal fracture square measure brittle and ductile. Fractures in glass, rocks and ice have the characteristics of brittle fracture. However, brittle fracture in sheet metal forming is unusual. A rare example would be a stamping that cracks once born on the ground as a result of the chemistry, processing, microstructure and quantity of cold work all act good to provide a brittle condition. Instead, the a lot of common brittle fractures in sheet metal happen for specific metal chemistries once subjected to high impact loading at terribly low (-40 deg.) in-service temperatures. Unfortunately, too several statements square measure detected in press retailers that deformation work hardens the steel such a lot that it becomes brittle and fails. Others can justify that highstrength grades or full arduous tempers of sheet should be shaped solely once as a result of the fabric already is therefore arduous once the primary hit that any other deformation makes it brittle and unable to withstand a second hit. The standard mode of stamping fracture is ductile fracture. The cross-sections through the sheet thickness in Fig. illustrate the distinction between brittle and ductile fracture. The brittle fracture (A) has no or terribly little localized plastic deformation close the fracture. The fracture surface typically happens at a 45-deg. angle through the thickness of the sheet. In distinction, the ductile fracture (B) has important deformation and thickness reduction before the onset of fracture. One will visualize the ductile flow of fabric before the sheet truly tears. The ensuing fracture surface features a cup and cone topography.

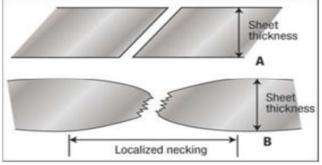



Figure: Fracture profiles of brittle fracture (A) with none through-thickness dilution, and ductile fracture (B) showing extensive localized dilution.

The amount of deformation or strain that a cloth will stand up to before ductile fracture is extremely tough, if not impossible, to predict. Microstructure, grain size, inclusions, stress state, constraints, forming speed and lots of alternative factors management the onset of a ductile fracture. In the press retailers, the termination of helpful deformation in most stampings isn't the unpredictable ductile fracture. A local neck is that the failure mechanism that terminates world stamping deformation. Native necking is outlined as a slender line of extremely localized dilution with deformation across the neck however no deformation on the road of the dilution. The forming mode changes to a rigid sheet higher than and below the neck that moves apart because the native neck thins and widens as total deformation force decreases. In a very traditional tensiletest sample, the native neck is angulated regarding fifty five deg. from the major loading axis. This can be the angle on that the resultant strain is zero. As specimen dimension will increase, the angle increases till the native neck eventually happens perpendicular to the main strain direction. Because the native neck develops, a high rate of straining happens inside the neck that eventually results in ductile fracture.

Figure : Schematic of a tensile-test sample (A) showing Associate in Nursing angular native neck at the onset of fracture, and a stress-strain curve (B) with the native neck occurring simply before the onset of specimen fracture



Research script International Journal of Research in Mechanical Engineering Volume: 01 Issue: 01 May 2014 www.researchscript.com The criteria for an area neck outlined higher than for a tensile check remains identical once forming stampings within the press look. However, the direction of the utmost strain, still as wide variable gradients of strain that modification throughout the stamping with the stroke of the punch, create the theoretical prediction of the onset of native necking nearly not possible. However, metal forming studies over the last 3 decades have collected decent knowledge to get experimental curves that predict the utmost allowable stretchiness known as forming-limit curves or forming-limit diagrams, these important curves and their application are going to be the subject of the Gregorian calendar month column. So far the discussion has targeted on excessive stretching of sheet metal. Alternative kinds of failures occur once sheet metal is formed compressively. For little amounts of compressive deformation of thick sheets, the compressive direction becomes smaller as sheet thickness (and typically sheet width) becomes larger, in keeping with the constancy of volume rule. Once the quantity of compression becomes large for a given sheet thickness, the sheet metal merely forms buckles because the least-energy mode of deformation.

F. Applications of Fracture Mechanics

The design method for a part consists of selecting the acceptable pure mathematics, the mandatory material strength as per the loading conditions (either cyclic or constant loading), the temperature of usage and structural analysis (Testing and FEM analysis), in order that it doesn't fall below load. The methodologies followed in criterion historically obtain the conventional materials supported commonplace knowledge and as per the loading conditions proportioning the pure mathematics of the components on basis of study. The fabric strength is chosen keeping in mind the issue of safety, i.e. the last word stress (where it fails) is way beyond most stress within the part. Fracture mechanics follows one among 2 style principles, either failsafe or safe-life. In fail safe mode, even if a component fails, the whole structure isn't in danger (failure of redundant members). In keeping with the safe causal agent throughout the life, no part of the structure might fail. Fracture mechanics calculable the utmost crack that a material will stand up to before it fails through analysis taking into thought the general dimensions of the structure, the stress price wherever crack initiation takes place, notch toughness price (ability of a cloth to soak up energy within the presence of a crack for crack propagation), the behavior of materials below the action of stresses by looking for the strain intensity issue (K), scissile growth and stress corrosion crack growth. Major applications of fracture mechanics style square measure material choice, result of defects, failure analysis and control/monitoring of parts. Fracture analysis includes the usage of mathematical models like linear elastic fracture mechanics (LEFM), crack gap displacement (COD) and J-integral approaches by victimization finite component analysis (FEM). The connection used for estimating stress intensity issue is

$$K = c\sigma \sqrt{a}$$

where K is that the essential fracture toughness price, c a continuing that depends on crack and specimen dimensions, σ the applied stress, and a the flaw size. The higher than relation is extremely general and as per the form of the crack, relations on the market in commonplace knowledge books or course books square measure to be used, any general crack will be approximated to plain shapes employed in writing the relations. For a given material the worth of K depends on stresses acting and flaw size. Flaw size decreases because the stress increases. Therefore a style engineer will dictate the lifetime of a part by selecting applicable values of K, a and σ . Even there square measure alternative parameters that estimate the lifetime of a part like operating temperature, loading rate (fatigue), residual stress and stress concentration. The upper the K price, the upper is that the resistance to crack growth, and therefore the material will resist higher stresses.

Designers try and decrease the defects within the part arising in casting or producing processes by following sensible fabrication processes and scrutiny, and estimate notch-toughness values of materials victimization strategies like chary V-notch impact check, or drop weight tests. In several investigations it had been tested that the fabric unsuccessful at a really a lot of lower than the essential stress intensity issue as a result of defects within the material or small cracks. Analysis tested that for any component there square measure 2 phases for crack development, i.e. crack initiation and second part crack growth till failure. Of the two, the primary part covers a bigger proportion of fatigue life, and below terribly giant high cycle loading conditions second part is instant. The issue $(K/\sigma)^2$ is employed for estimating style of part as a result of it estimates crack size, a lot of the worth higher the resistance to the forces(Stress). however giant this issue should be is set by considering kind of the structure, frequency of scrutiny, access to scrutiny, style lifetime of the structure, consequences of failure, likelihood of over load, strategies of fabrication, needed quality, material value additionally to the results obtained by fracture mechanics analysis.

2. LITERATURE SURVEY

Essential applications, the event of a blanking method becomes trial-and-mirror owing to the empirical blanking information [1]. A valid FEM-model of the method is gift however a correct ductile fracture model is missing. For that development of ductile fracture model was distributed. From the experimental blanking method they determined the essential price and therefore the characterized the method. The most goal of the analysis was to predict the merchandise form of a blanked product. Associate in Nursing FEM-model, valid on the deformations within the blanking process, existed however the matter of ductile fracture initiation had not been solved nevertheless. The class of native ductile fracture criteria was chosen for this application. For the characterization of such a model 2 approaches square measure mentioned.

To verify these approaches Associate in nursing experimental setup was designed and results square measure bestowed for the punch displacement at ductile fracture initiation for 5 completely different clearances within the blanking method. The Finite component Model of a sheet bulging method was designed and valid with results obtained from physical testing.

The FEA model uses Oyane's ductile fracture criterion to predict whether or not fracture has occurred within the material and additionally to predict the placement of fracture if it happens. This valid FEA model implements a failure vary wherever the failure is predicted over a variety of draw depths, and sensitivity analysis provides a confidence level during this vary by variable some of the fabric properties and examining the consequences on the prediction of fracture. Metal blanking could be a wide used method in high volume production of sheet parts. The most objective was to present the event of a model to predict the form of the cut aspect [3]. The model investigates the result of potential parameters influencing the blanking method and their interactions. This helped in selecting the method leading parameters for 2 identical merchandise factorymade from two completely different materials blanked with an affordable quality on the same mould. Finite component technique (FEM) and style of Experiments (DOE) approaches were employed in order to achieve the meant model objectives. The mix of each technique was projected to lead to a discount of the experimental value and energy additionally to obtaining the next level of verification. It will be expressed that the Finite component Method including style of Experiments approach was provided a decent contribution towards the improvement of sheet metal blanking method. Targeting on the analysis of ductile fracture methodologies, that square measure required to predict product shapes within the blanking method [4]. Earlier 2 approaches were elaborated victimization native ductile fracture models. The primary strategy incorporates the characterization of a ductile fracture model in a very blanking experiment. The second methodology was a lot of favorable for business. In this approach, rather than a complex and elaborate blanking experiment, a tensile check is employed to characterize a freshly projected criterion, which was shown to predict accurately the ductile fracture for various loading conditions. Projecting a methodology to predict the ductile harm within the sheet blanking method employing a coupled thermo mechanical finite-element technique[5]. A constitutional material model combined with the ductile fracture criteria was used. The result of material softening owing to the warmth generated throughout plastic adds a specimen was thought of in blanking simulations. The sheet blanking method was simulated victimization DEFORM2D, an advert finiteelement code. The result of material softening owing to heat generation as a result of plastic deformation was introduced to the simulation employing a coupled thermo mechanical finite component technique. The result of punch speed and punch-die clearance on blanking quality was fastidiously examined. To verify the validity of the projected model, many blanking simulations performed and the results compared with those obtained from Associate in nursing experimental study. Other some spinal additions>2.5 vol.%, the extra crack initiation sites related to the brittle particles embitter the metal and hinder the utilizing grain size result, leading to a decrease in plasticity on the far side

two.5 vol.% spinel[6]. Thus, it would appear that dominant the metal grain size, instead of adding mineral particles, could be a more practical suggests that of controlling plasticity of metal once fracture happens entomb granularly. Molybdenum-base materials exhibit wonderful potential for such applications owing to the high strength and high temperature of molybdenum; but, the chemical reaction resistance of metal is extraordinarily poor. Though many metal silicates exhibit wonderful chemical reaction resistance, these intermetallics square measure too brittle for sensible use as structural materials. Exhibiting the large, localized deformations were handled by a mixture of Associate in Nursing Operator Split arbitrary Lagrang Euler (OS-ALE) method and full remising was done [7]. Transport of the state variables between resulting meshes for the OS-ALE and remising strategies was achieved by the Discontinuous Galerkin (DG) technique Associate in Nursing an interpolation procedure, respectively. Ductile fracture is incorporated employing a distinct cracking approach. The calculated product shapes square measure compared to experimental observations, showing Associate in Nursing overall sensible agreement. The component elimination procedure is capable of modeling separation, it's inherently meshed dependent. Moreover, the adoption of rigid plastic material behavior obstructs the modeling of spring back effects. It's finished that a mesh freelance finite component procedure to predict the form of blanked merchandise isn't nevertheless on the market. Implementing a ductile fracture criterion was projected to model fracture behavior of sheet metals for nucleation, growth and shear conglutination of voids throughout plastic deformation [8]. Within the new ductile fracture criterion, void nucleation is represented as a perform of the equivalent plastic strain, void growth could be a perform of the strain triaxiality and void conglutination is controlled by the normalized greatest shear stress. The paper presents nucleation; growth and conglutination of voids square measure analyzed comprehensively to develop cheap models to explain these processes. These models square measure combined to construct a new ductile fracture criterion. Constant quantity study is distributed to analyze the result of the normalized most shear stress and therefore the stress triaxialility on the form of FFLDs. The new criterion is applied to construct the FFLD of DP780 as well because the fracture locus of Al 2024-T351 to validate their performance on prediction of the equivalent plastic strain to fracture in a very big selection of stress states from the uniaxial compression to the balanced biaxate tension of sheet metals. A ductile fracture criterion is freshly projected for prediction of FFLDs with economical procedure to get the fabric constants within the criterion. The criterion is built considerately of injury accumulation induced by nucleation, growth and shear conglutination of voids. These 3 processes square measure represented as functions of the equivalent plastic strain, the stress triaxiality, and therefore the normalized greatest shear stress to be increased to represent a fracture model. The model endows a cut-off price of 1/3for the strain triaxiality for applicable application to ductile materials. Targeted the physical property Associate in nursing ductile fracture behaviors of aluminum alloy 5083-H116 square measure studied through a series of experiments and finite component analyses [9]. A recently developed stress state dependent physical property model, the I1–J2–J3 physical property model, is enforced to explain the plastic response of this material. Moreover, a ductile failure criterion supported a harm parameter outlined in terms of the accumulative plastic strain as a perform of the stress triaxiality and therefore the deposit angle is established. The tag I1-J2-J3 physical property model and ductile failure model square measure utilized to review the residual stress result on ductile fracture resistance. An area out-of-plane compression approach is employed to get residual stress fields within the compact tension specimens. Fracture tests of C(T) specimens having zero, positive and negative residual stresses square measure conducted. The numerical results, like load-displacement curves and crack front profiles, square measure compared with experimental measurements and sensible agreements square measure ascertained. Both experimental and finite component results show important result of residual stress on ductile fracture resistance.

3. DRAWBACK DEFINITION

From the literature survey varied researchers known blanking method is that the major producing method of varied automotive still as part parts within the terribly profusion. In those expressed industries, application of sheet metal functions has major impact to fulfill the wants. That specialize in the prediction of failure, the enlargement of the crack within the sheet is characterized by the researchers focused solely on the essential parameters. The exact fracture points owing to the crack propagation throughout the appliance weren't bestowed. If the precise nucleation of the void, void-coalescence and crack propagation is out there, the fracture will be foreseen before the failure happens. This project work aims to predict the fracture condition of the fabric during which crack propagates at its essential price by suggests that of introducing ductile fracture criteria for a particular application. This criterion is additionally applicable to varied alternative operating conditions. The behavior of materials is principally supported the ductile properties of the sheet then the ductile fracture has been chosen for prediction.

4. PROJECTED WORK

The objective perform of the work deals with the predictions of ductile fracture within the sheet blanking method by modeling ductile fracture initiation criteria that is appropriate for varied operating conditions of the materials. Proposed works set up are going to be as follows,

• Study of blanking method

• distinguishing the governable and non-controllable factors of blanking method.

• Proposing the method conditions through literature review

- selecting the assumptions and measurement devices
- Material choice
- Punch and die specifications
- Style of Experiments

- Results from DOE
- Applications of ANN

•Finding Optimized parameters for numerical simulation- Result-I

• Finite component Analysis

 \bullet FEA Simulation planned to spot the crack propagation and fracture conditions – Result-II

• Comparison of Results I and II

- Validation of the model
- 5. CONCLUSION:

From the literature survey known that blanking method is that the major producing method of varied automotive as well as part parts within the terribly profusion. That specialize in the prediction of failure, the enlargement of the crack within the sheet is characterized by the researchers focused solely on the essential parameters. The exact fracture points owing to the crack propagation throughout the appliance weren't bestowed. If the precise nucleation of the void, void-coalescence and crack propagation is out there, the fracture will be foreseen before the failure happens. On the completion of implementation of the projected work, the fracture behavior will be foreseen by ANN like the assistance of DOE techniques.

REFERENCES

- A.M.Goijaerts, L.E.Govaert and F.P.T.Baaijens August 2000 "Prediction of ductile fracture in metal blanking" Journal of producing Science and Engineering, Vol 122, 476-483.
- [2] Emad Al-Momani, Ibrahim Rawabdeh 2008 "An Application of Finite component technique and style of Experiments within the improvement of sheet Blanking Process" Jordan Journal of Mechanical and Industrial Engineering, Vol 2,2008,53-63.
- [3] David Hunt, September 2008 "Finite component motor-assisted Prediction of Ductile Fracture in Sheet Bulging of Magnesium Alloys", DCU, M.Eng Thesis.
- [4] I.M. Gunter, J.H. Schneibel, J.J. Kruzic, (2007)"Ductility and fracture toughness of metal with MgAl2O4 additions", Materials Science and Engineering A 458 275–280.
- [5] A.M. Goijaerts, L.E. Govaert, F.P.T. Baaijens (2001), "Evaluation of ductile fracture models for various metals in blanking", Journal of Materials process Technology one hundred ten,313-323.
- [6] Ahmad Rafsanjani, et.al(2009), "Investigation of the viscous and thermal effects on ductile fracture in sheet metal blanking process", Int J Adv Manuf Technol (2009) 45:459–469.
- [7] Jun Zhou, et.al(2012) "Modeling the ductile fracture behavior of Associate in Nursing metal alloy 5083-H116 together with the residual stress effect", Elsevier Ltd., Engineering Fracture Mechanics eighty five 103– 116.

- [8] Ozturk, F. and Lee, D. (2004)"Analysis of Forming Limits victimisation Ductile Fracture Criteria" J. Mater.Process. Tech., Vol. 147 (, pp. 397- 404.
- [9] Yanshan Lou,et.al(2012)"New ductile fracture criterion for prediction of fracture forming limit diagrams of sheet metals", International Journal of Solids and Structures forty nine 3605–3615.

